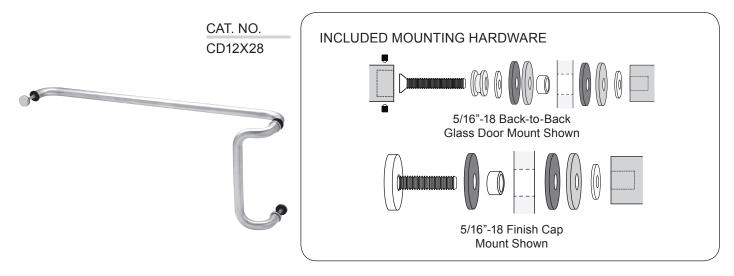
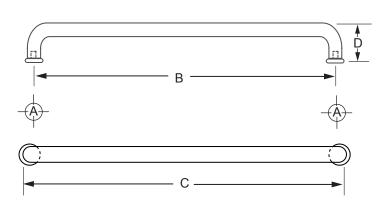
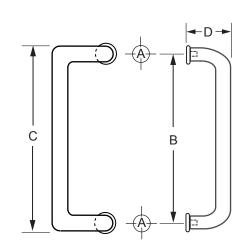
CRL 12" X 28" BACK-TO-BACK OFFSET COMBINATION PUSH AND PULL HANDLE SET



MOUNTING TEMPLATE



Hole	e Size: A	В	с	D
	Glass 5/8" 6 mm)	28" (711 mm)	29" (736.6 mm)	3" (76 mm)



В	С	D
12"	13"	3"
(304.8 mm)	(330 mm)	(76 mm)

ADD TO CAT. NO. FOR FINISH	
BR = POLISHED BRASS	
BS = BRUSHED STAINLESS	
PS = POLISHED STAINLESS	
SA = SATIN ANODIZED	
DU = DARK BRONZE	

Mounting Options	Glass 3/8"-3/4" (10-19 mm)	Wood/Aluminum up to 1-3/4" (45 mm)	
Mounting Hardware	2 ea. Cat. No. F40SK 1 ea. Cat. No. F40WK Included	1 ea. Cat. No. TB4CH 2 ea. Cat. No. F41WK Included	

NOTE: Optional hardware kits must be purchased separately.

