

BELLAGIO

Wall Mount Offset Backplate Hinge CAT. NO. BEL344

Important Information:

1). This is a double acting self-centering hinge and it adjusts to accommodate a desired door angle up to 90°, after the door is installed. This is achieved by loosening the two Allen set screws (located in the center block), moving the door to the desired position, and then tightening the set screws. The self-centering position has now been changed to the angle you desire.

Specifications:

Glass Sizes: 5/16" (8mm) to 3/8" (10mm) thick tempered safety glass

Construction: Solid brass

Closing Type: Self-centering when within 15° of closed position

Cutout Required

Includes: Gaskets, screws and template

Maximum Door Capacities for Two Hinges

Maximum Door Weight: 110 lbs.(50 kg)
Maximum Door Width: 39-3/8"(1000mm)

Use of Gaskets:

For 5/16"(8mm) Glass: Use one thick gasket on each side For 3/8"(10mm) Glass: Use one thin gasket on each side

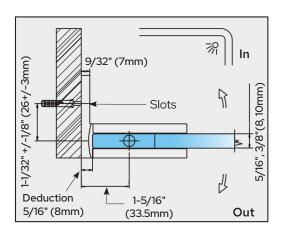
Recommendations:

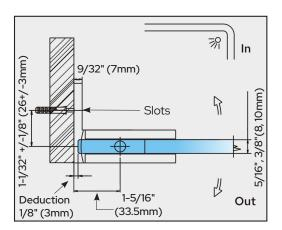
For public safety, we recommend the use of only tempered safety glass. Do not use power tools when installing these hinges.

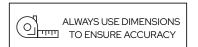
Maintenance Guidelines:

Never use an abrasive cleaner on the hardware. Many of the components
are coated with a clear lacquer that will be irreparably damaged if
subjected to harsh, abrasive chemicals. Advise your customer that drying
the hardware with a clean, soft towel on a daily basis is the best way to
maintain the hardware. If mineral deposits build-up, mix a couple of drops
of a mild liquid soap (such as Ivory or a similar product) into a cup of
warm water. Using a soft, non-abrasive cloth, clean the hardware. Rinse
thoroughly with clean, warm water and dry.





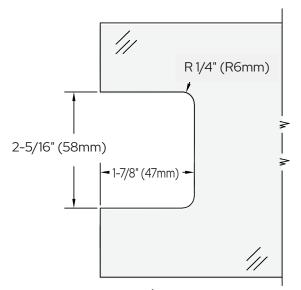




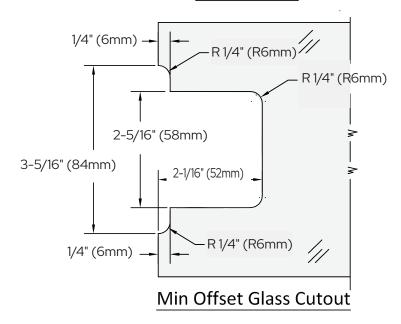
BELLAGIO

Wall Mount Offset Backplate Hinge CAT. NO. BEL344

IMPORTANT: Project measurements from the edge of the glass.



Glass Cutout



4A-6