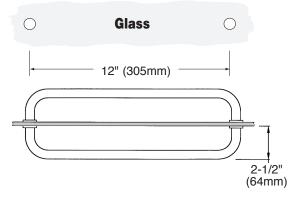
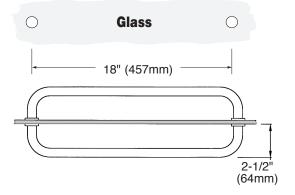


CAT. NO. BM12X12 CAT. NO. V1C12X12 CAT. NO. BMNW12X12 CAT. NO. CATB12X12 CAT. NO. SDTB12X12



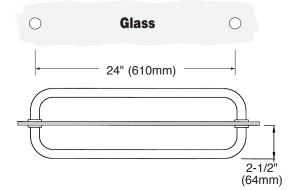


CAT. NO. BPD18 CAT. NO. COL18X18 CAT. NO. BM18X18 CAT. NO. CSH18X18 CAT. NO. V1C18X18 CAT. NO. MT18X18 CAT. NO. BMNW18X18 CAT. NO. SQ18X18 CAT. NO. SDTB18X18

Specifications:

All Holes Are 1/2" (12mm) Diameter All Measurements Are Center-To-Center Appropriate Clear Gaskets Included Fits 1/4" (6mm) to 1/2" (12mm) Glass





TOWEL BARS

Back-To-Back (Brass or Acrylic Construction)

***NOTE:** Because there are numerous "BM" towel bars (example BM24X24CH or BMNW24X24CH), we are providing the following guideline for determining the fabrication required: Always drill 1/2" (12mm) diameter holes to the center-line of the length of the towel bar that is being ordered. The length of the towel bar is always provided in the catalog number of the product. For example, a BM24X24CH is a 24" (610mm) center-to-center towel bar. Therefore, it is correct to drill (2) 1/2" (12mm) diameter holes 24" (610mm) center-to-center apart. A BMNW30X30BR would require (2) 1/2" (12mm) diameter holes 30" (762mm) apart, etc.

For Technical Assistance in the United States and Canada 1.800.421.6144. Press 2, then option 1

C.R. Laurence Co., Inc. • 2503 E. Vernon Ave., Los Angeles, CA 90058 • 1.800.421.6144 • crlaurence.com