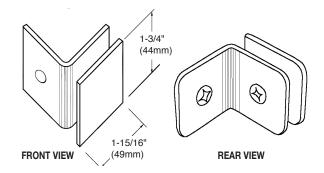


GLASS CLAMPS

Oversized 90° Glass Clamp (Wall-to-Glass Application)

CAT. NO. GCB91



NOTE: The Clamps shown on this page can also be used in a glass-to-glass application. For information on this see pages 4T-9 and 4T-10.

Specifications:

Material: Solid brass

Glass Thickness Range: 5/16" (8mm) to 1/2" (12mm)
Hole Size Required: 5/8" (16mm) or 3/4" (19mm)
Includes: Mounting screws and gaskets

Note: Additional set of gaskets is required for 5/16" (8mm)

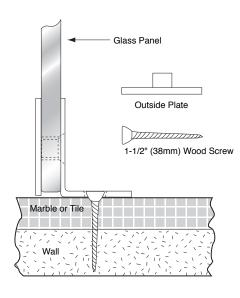
Template Shown on Next Page

*NOTE: Do not exceed either maximum weight or width when choosing proper quantity of hinges.

*NOTE: Do not exceed either maximum weight or width when choosing proper quantity of hinges.

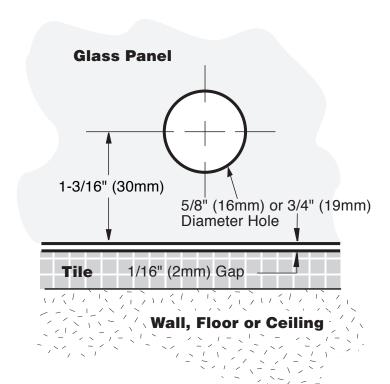


TYPICAL INSTALLATION



ALWAYS USE DIMENSIONS TO ENSURE ACCURACY **NOTE:** The Clamps shown on this page can also be used in a glass-to-glass application. For information on this see pages 4T-9 and 4T-10.

TEMPLATE



GLASS CLAMPS (Wall-to-Glass Application)

THE TEMPLATE ON THIS PAGE APPLIES TO THE FOLLOWING CLAMPS:

Oversized 90° Glass Clamp

CAT. NO. GCB91