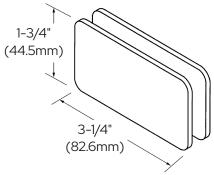
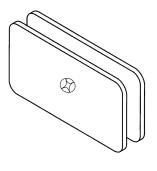


FRONT VIEW



REAR VIEW



Specifications:

Material: Solid brass

Glass Thickness Range: 5/16" (8mm) to 1/2" (12mm)

Hole Size Required: See Templates

Includes: Mounting screws and gaskets

Template Shown on Next Page

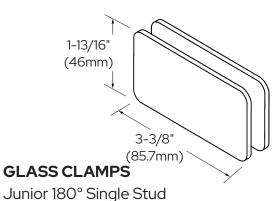
GLASS CLAMPS

180° Single Stud

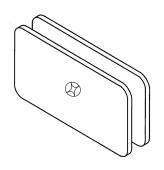
CAT. NO. GCB180

CAT. NO. GCB680

FRONT VIEW



REAR VIEW



Specifications:

Material: Solid brass
Glass Thickness: 1/4" (6mm)
Hole Size Required: See Templates

Includes: Mounting screws and gaskets

Template Shown on Next Page

*NOTE: Do not exceed either maximum weight or width when choosing proper quantity of hinges.



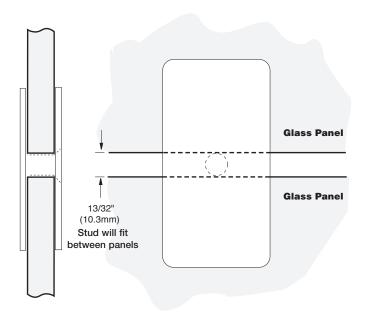
IMPORTANT: Project measurements from the edge of the glass.

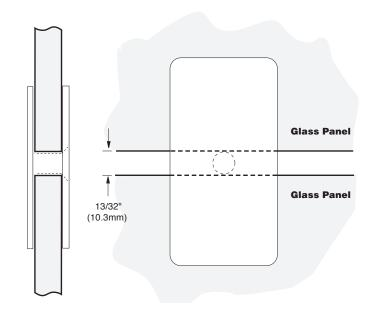
TYPICAL INSTALLATION

TEMPLATE OPTION FOR SQUARE CUT GLASS

TYPICAL INSTALLATION

TEMPLATE OPTION FOR NOTCHED GLASS







GLASS CLAMPS

THE TEMPLATE OPTIONS ON THIS PAGE APPLY TO THE CLAMPS BELOW:

180° Single Stud | Junior 180° Single Stud

CAT. NO. GCB180 | CAT. NO. GCB680