

ZURICH

90° Glass-to-Glass Inswing Hinge CAT. NO. ZURO4

*NOTE: Do not exceed either maximum weight or width when choosing proper quantity of hinges.

For Technical Assistance in the United States and Canada 1.800.421.6144. Press 2, then option 1

Specifications:

Glass Sizes: 5/16" (8mm) to 3/8" (10mm) thick tempered safety glass

Construction: Stainless steel or solid brass

Closing Type: Free-swinging
Two Holes Required (No Cutout)

Includes: Gaskets, screws and template

Maximum Door Capacities for Two Hinges or Three Hinges

 Maximum Door Weight:
 100 lbs. (45 kg)
 150 lbs. (68 kg)

 Maximum Door Width:
 36" (914mm)
 40" (1016mm)

Use of Gaskets:

For 5/16"(8mm) Glass: Use one thick gasket on each side For 3/8"(10mm) Glass: Use one thin gasket on each side

Recommendations:

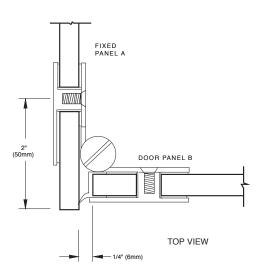
For public safety, we recommend the use of only tempered safety glass. Do not use power tools when installing these hinges.

Maintenance Guidelines:

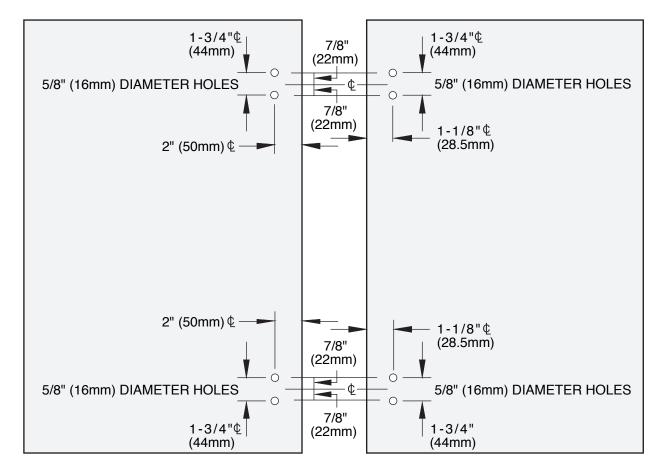
Never use an abrasive cleaner on the hardware. Many of the components are
coated with a clear lacquer that will be irreparably damaged if subjected to
harsh, abrasive chemicals. Advise your customer that drying the hardware with
a clean, soft towel on a daily basis is the best way to maintain the hardware. If
mineral deposits build-up, mix a couple of drops of a mild liquid soap (such as
lvory or a similar product) into a cup of warm water. Using a soft, non-abrasive
cloth, clean the hardware. Rinse thoroughly with clean, warm water and dry.



IMPORTANT: Project measurements from the edge of the glass.





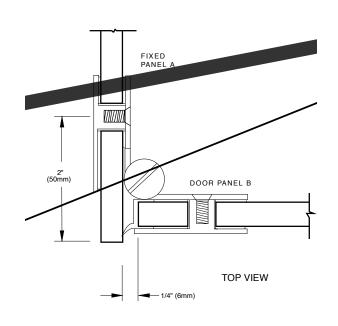


FIXED PANEL A DOOR PANEL B

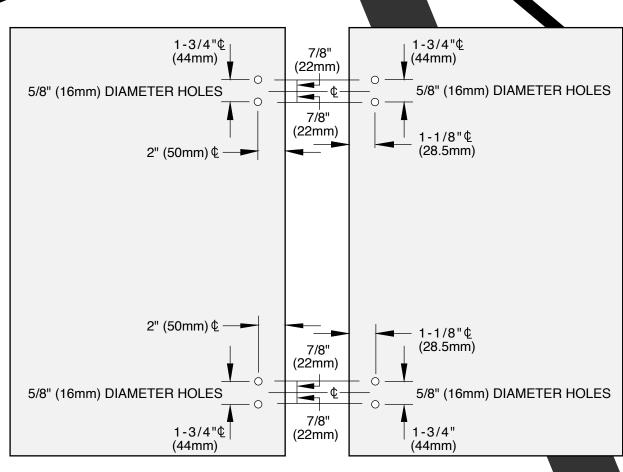
ZURICH

90° Glass-to-Glass Inswing Hinge CAT. NO. ZURO4









FIXED PANEL A DOOR PANEL B

ZURICH

Inswing Wall Mount Hinge CAT. NO. ZURO4