

SENIOR PRIMA

Glass-to-Glass Hinge CAT. NO. SRPPH02

*NOTE: Do not exceed either maximum weight or width when choosing proper quantity of hinges.

Important Information:

Template Options: The Glass-to-Glass Mount SRPPH02 Hinge offers two choices of templates. Refer to the lower left hand corner of this page for the various selections. The Edge Mount Template has a full leg cutout that allows a full length vertical seal on the hinge side.

The Inset Mount Template enables the door to avoid hitting a towel bar, or some other protrusion from the wall.

Optional Pivot Pins: Optional 5° Pivot Pins (Cat. No. SRP1VP1N) are sold as a set, one pin for the top hinge and one pin for the bottom hinge. These 5° offset Pivot Pins allow the installer to adjust the closing position of the door 5° inwards or outwards. closing position of the door 5° inwards or outwards.

Specifications:

Glass Sizes:	1/2"(12mm) thick tempered safety glass
Construction:	Solid brass
Closing Type:	Self-centering when within 15° of closed position
Includes:	Gaskets, screws and template

Maximum Door Capacities	Two Hinges
Maximum Door Weight:	145 lbs.(66 kg)
Maximum Door Width:	36"(914mm)

Use of Gaskets:

For 1/2" Glass: Use one thin gasket on one side and one thick gasket on the other side For 12mm Glass: Use one thick gasket on both sides

Recommendations:

For public safety, we recommend the use of only tempered safety glass. Do not use power tools when installing these hinges.

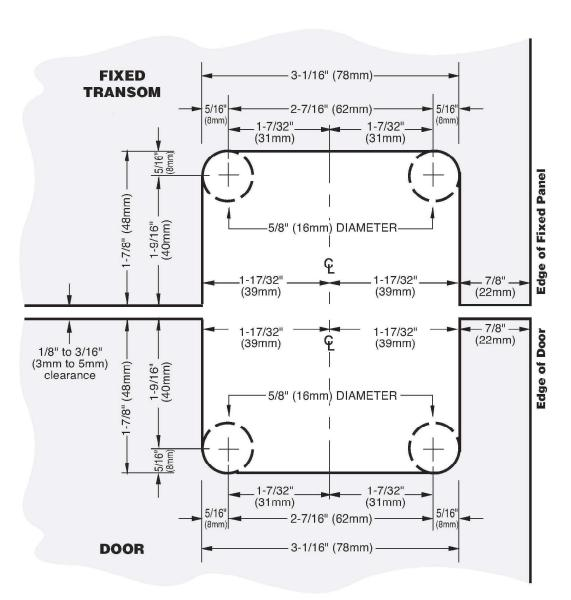
Maintenance Guidelines:

• Never use an abrasive cleaner on the hardware. Many of the components are coated with a clear lacquer that will be irreparably damaged if subjected to harsh, abrasive chemicals. Advise your customer that drying the hardware with a clean, soft towel on a daily basis is the best way to maintain the hardware. If mineral deposits build-up, mix a couple of drops of a mild liquid soap (such as lvory or a similar product) into a cup of warm water. Using a soft, non-abrasive cloth, clean the hardware. Rinse thoroughly with clean, warm water and dry.

For Technical Assistance in the United States and Canada 1.800.421.6144. Press 2, then option 1

CRL_°

IMPORTANT: Project measurements from the edge of the glass.



ALWAYS USE DIMENSIONS TO ENSURE ACCURACY

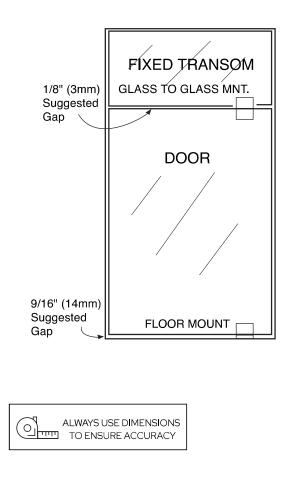
SENIOR PRIMA

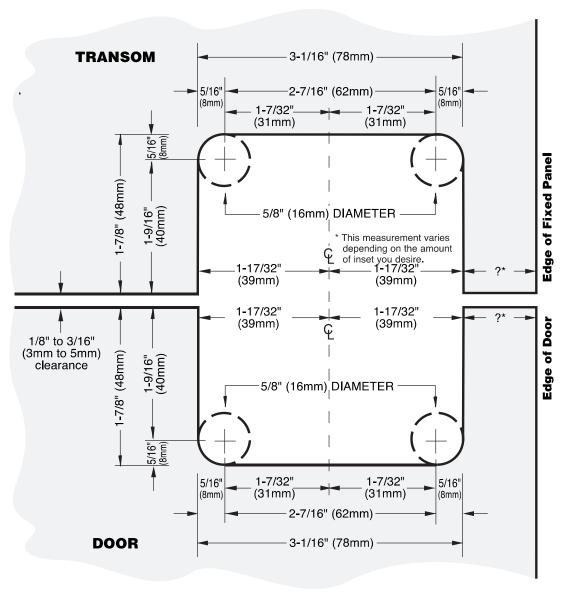
Glass-to-Glass Hinge CAT. NO. SRPPH02

For Technical Assistance in the United States and Canada 1.800.421.6144. Press 2, then option 1

CRL_°

IMPORTANT: Project measurements from the edge of the glass.





SENIOR PRIMA

Glass-to-Glass Hinge

CAT. NO. SRPPH02

Inset Mount Method (1/8" (3mm) to 3/16" (5mm) Clearance)

For Technical Assistance in the United States and Canada 1.800.421.6144. Press 2, then option 1

C.R. Laurence Co., Inc. • 2503 E. Vernon Ave., Los Angeles, CA 90058 • 1.800.421.6144 • crlaurence.com

41-7