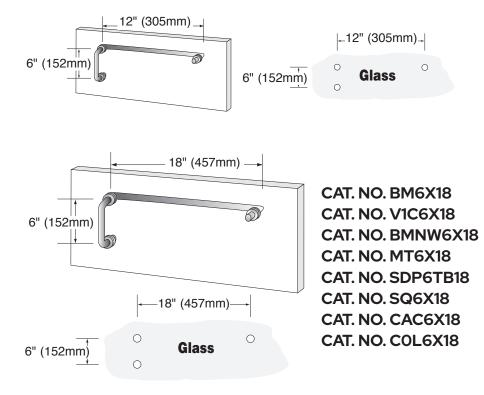


## CAT. NO. BM6X12 CAT. NO. BMNW6X12



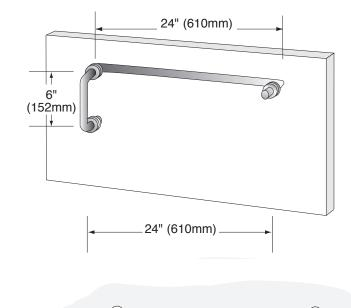
## Specifications:

All Holes Are 1/2" (12mm) Diameter All Measurements Are Center-To-Center Appropriate Clear Gaskets Included Fits 1/4" (6mm) to 1/2" (12mm) Glass

CAT. NO. BM6X24 CAT. NO. BMNW6X24 CAT. NO. SDP6TB24 CAT. NO. V1C6X24 CAT. NO. MT6X24 CAT. NO. SQ6X24 CAT. NO. COL6X24

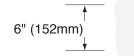
()

 $\bigcirc$ 



## PULL AND TOWEL BAR COMBINATION SETS

(Brass or Acrylic Construction)



Glass

**\*NOTE:** Do not exceed either maximum weight or width when choosing proper quantity of hinges.

For Technical Assistance in the United States and Canada 1.800.421.6144. Press 2, then option 1

C.R. Laurence Co., Inc. • 2503 E. Vernon Ave., Los Angeles, CA 90058 • 1.800.421.6144 • crlaurence.com

4S-3