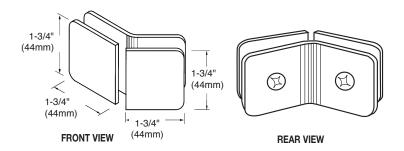


GLASS CLAMPS 135° Glass Clamp CAT. NO. GCB135



Specifications:

Material: Solid brass

Glass Thickness Range: 5/16" (8mm) to 1/2" (12mm)
Hole Size Required: 5/8" (16mm) or 3/4" (19mm)
Includes: Mounting screws and gaskets

**Template Shown on Next Page** 

\*NOTE: Do not exceed either maximum weight or width when choosing proper quantity of hinges.

\*NOTE: Do not exceed either maximum weight or width when choosing proper quantity of hinges.

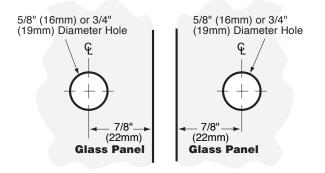


**IMPORTANT:** Project measurements from the edge of the glass.

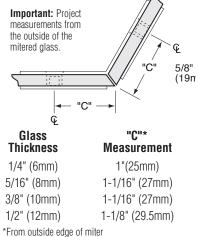
#### TYPICAL INSTALLATION

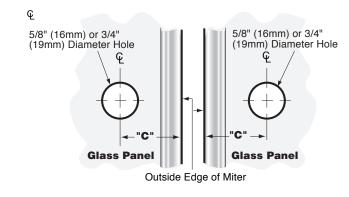
# 7/8" (22mm) Q (22mm)

### TEMPLATE OPTION FOR 22-1/2° MITERED GLASS









## **GLASS CLAMPS**

## THE TEMPLATE OPTIONS ON THIS PAGE APPLIES TO THE FOLLOWING CLAMPS:

135° Glass Clamp

CAT. NO. GCB135