

Specifications:

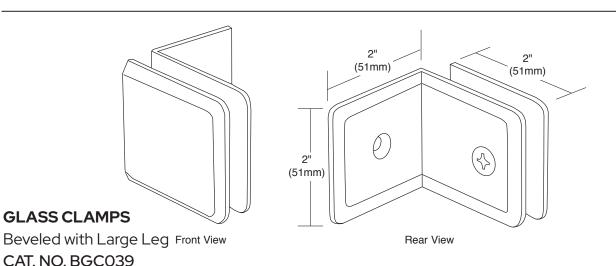
Material: Solid Brass

Glass Thickness: 3/8" (10mm) to 1/2" (12mm)
Hole Size Required: 5/8" (16mm) or 3/4" (19mm)
Includes: Mounting screws and gaskets

GLASS CLAMPS

Square with Large Leg CAT. NO. SGC039

Template Shown on Next Page



Specifications:

Material: Solid Brass

Glass Thickness: 3/8" (10mm) to 1/2" (12mm)
Hole Size Required: 5/8" (16mm) or 3/4" (19mm)
Includes: Mounting screws and gaskets

Template Shown on Next Page

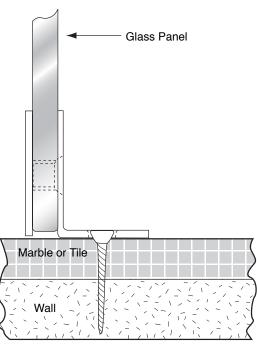
*NOTE: Do not exceed either maximum weight or width when choosing proper quantity of hinges.

4U-31



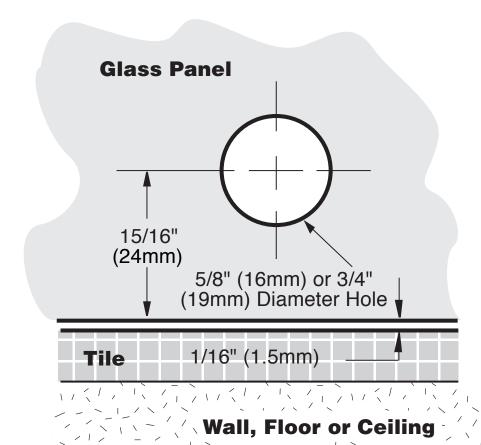
IMPORTANT: Project measurements from the edge of the glass.

TYPICAL INSTALLATION





TEMPLATE



ALWAYS USE DIMENSIONS TO ENSURE ACCURACY

GLASS CLAMPS

THE TEMPLATE ON THIS PAGE APPLIES TO THE FOLLOWING CLAMPS:

Square with Large Leg | Beveled with Large Leg CAT. NO. SGC039 | CAT. NO. BGC039