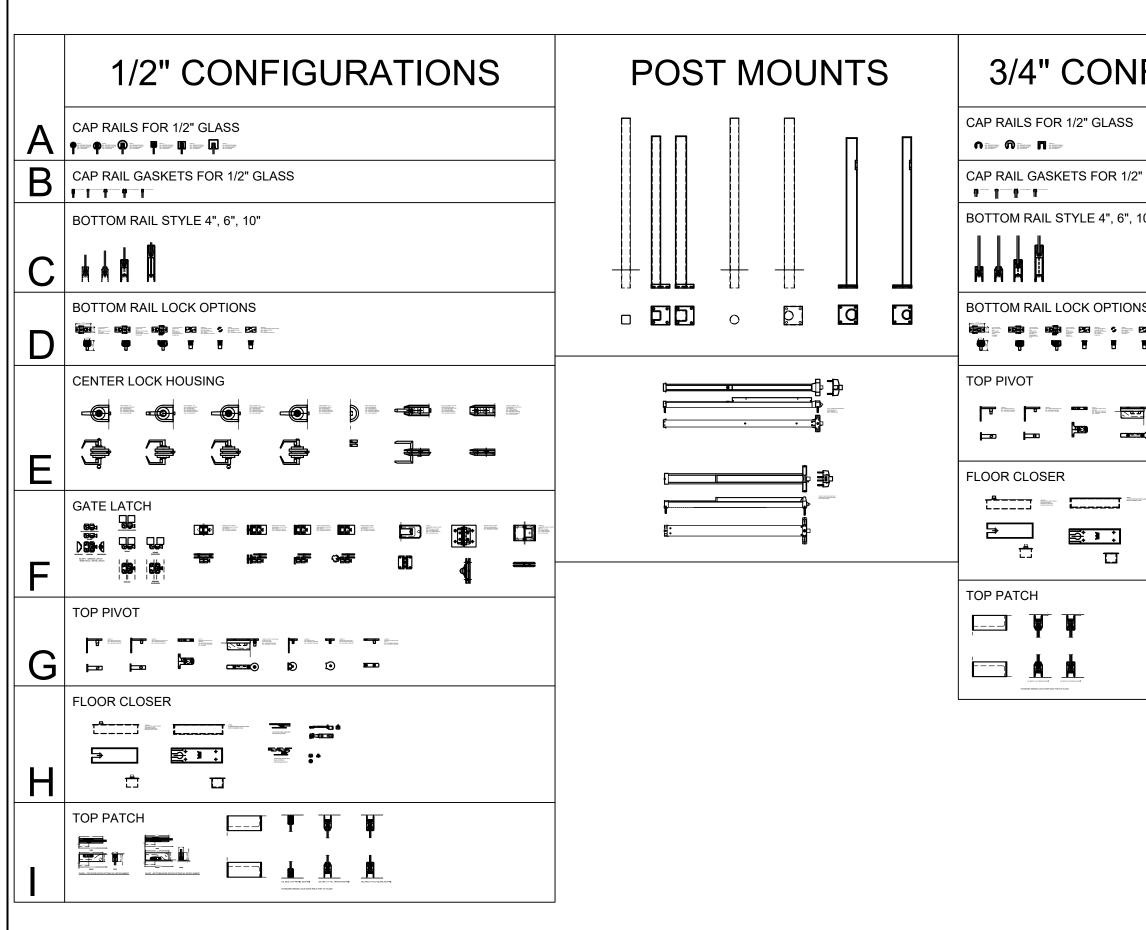


CRL GRS SERIES GLASS GATE SYSTEMS FOR POOL SURROUNDS FENCING AND WINDSCREEN APPLICATIONS

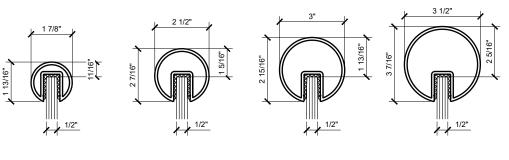


	Revisions By:
FIGURATIONS GLASS	2601 E. Vernon Anorus, Les Angeles, C.A. 60056-1997 PH (600)-421-6144 FX: 800-5877301 vuwr. calurence.com
S 20 mil-	
T Film T Film T Film T Film	Description: CRL GRS GATE SYSTEM GRS SWINGING GATE ************************************
	CRL CRL GF FOR 1/3
	Drawn BySDH
	Date: 03/02/2017 Scale: AS NOTED File Name: GRS-GATE SYSTEM DRAWING Sheet 1.03

CRL'S GRS GLASS SWING GATE SYSTEM CAP RAIL PROFILES FOR MONOLITHIC TEMPERED GLASS APPLICATIONS

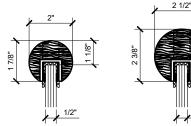
ALUMINUM SHAPES FOR 1/2" TO 5/8" GLASS

GR25M CAP RAIL 1/2" TO 5/8" TEMPERED MONOLITHIC GLASS SET W/ GR5PV CAP RAIL RIGID VINYL INSERT



GR35M CAP RAIL 1/2" TO 5/8" TEMPERED MONOLITHIC GLASS SET W/ GR5PV CAP RAIL RIGID VINYL INSERT

WOOD SHAPES FOR 1/2" TO 5/8" GLASS



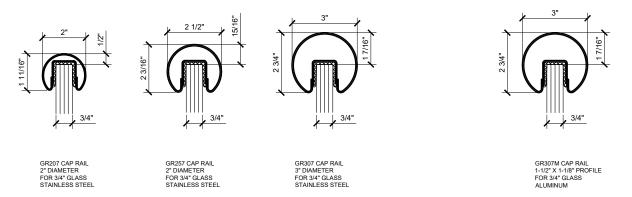


WCR20 CAP RAIL 2" DIAMETER FOR 1/2" TO 5/8" GLASS WOOD

WCR25 CAP RAIL 2-1/2" DIAMETER FOR 1/2" TO 5/8" GLASS WOOD

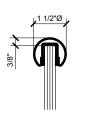
SHAPES FOR 3/4" GLASS

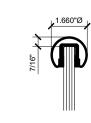
GR19M CAP RAIL 1/2" TO 5/8" TEMPERED MONOLITHIC GLASS SET W/ GR5PV CAP RAIL RIGID VINYL INSERT

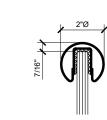


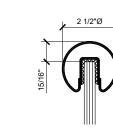
GR30M CAP RAIL 1/2" TO 5/8" TEMPERED MONOLITHIC GLASS SET W/ GR5PV CAP RAIL RIGID VINYL INSERT

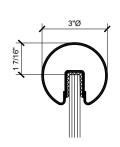
STAINLESS STEEL SHAPES FOR 1/2" TO 5/8" GLASS

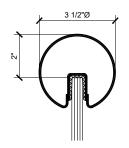












GR35 CAP RAIL 3-1/2" DIAMETER FOR 1/2" TO 5/8" GLASS STAINLESS STEEL

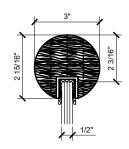
GR15 CAP RAIL 1-1/2" DIAMETER FOR 1/2" TO 5/8" GLASS STAINLESS STEEL

GR16 CAP RAIL 1-11/16" DIAMETER FOR 1/2" TO 5/8" GLASS STAINLESS STEEL

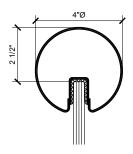
GR20 CAP RAIL 2" DIAMETER FOR 1/2" TO 5/8" GLASS STAINLESS STEEL

GR25 CAP RAIL 2-1/2" DIAMETER FOR 1/2" TO 5/8" GLASS STAINLESS STEEL

GR30 CAP RAIL 3" DIAMETER FOR 1/2" TO 5/8" GLASS STAINLESS STEEL

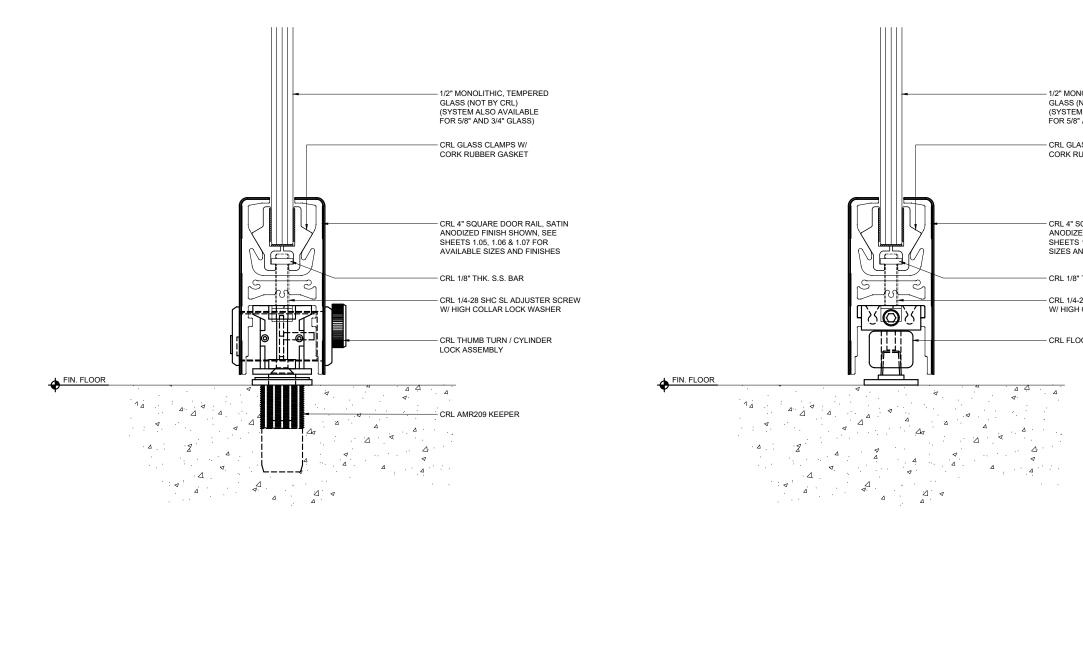


WCR30 CAP RAIL 3" DIAMETER FOR 1/2" TO 5/8" GLASS WOOD



GR40 CAP RAIL 4" DIAMETER FOR 1/2" TO 5/8" GLASS STAINLESS STEEL

	Re	vision	s By	r.
				2503 E. Vernon Avenue, Los Angeles, C.A 80058-1897 PH (800)-421-6144 FX: 800-587-7501 www. criaurence.com
Description:	CRL GRS GATE SYSTEM	GRS SWINGING GATE	************	1/2", 5/8" & 3/4" GLASS
Drawn BySDH Date: 03/02/2017 Scale: AS NOTED File Name: GRS-GATE SYSTEM DRAWING Sheet				
1.04				



– 1/2" MONOLITHIC, TEMPERED GLASS (NOT BY CRL) (SYSTEM ALSO AVAILABLE FOR 5/8" AND 3/4" GLASS)

- CRL GLASS CLAMPS W/ CORK RUBBER GASKET

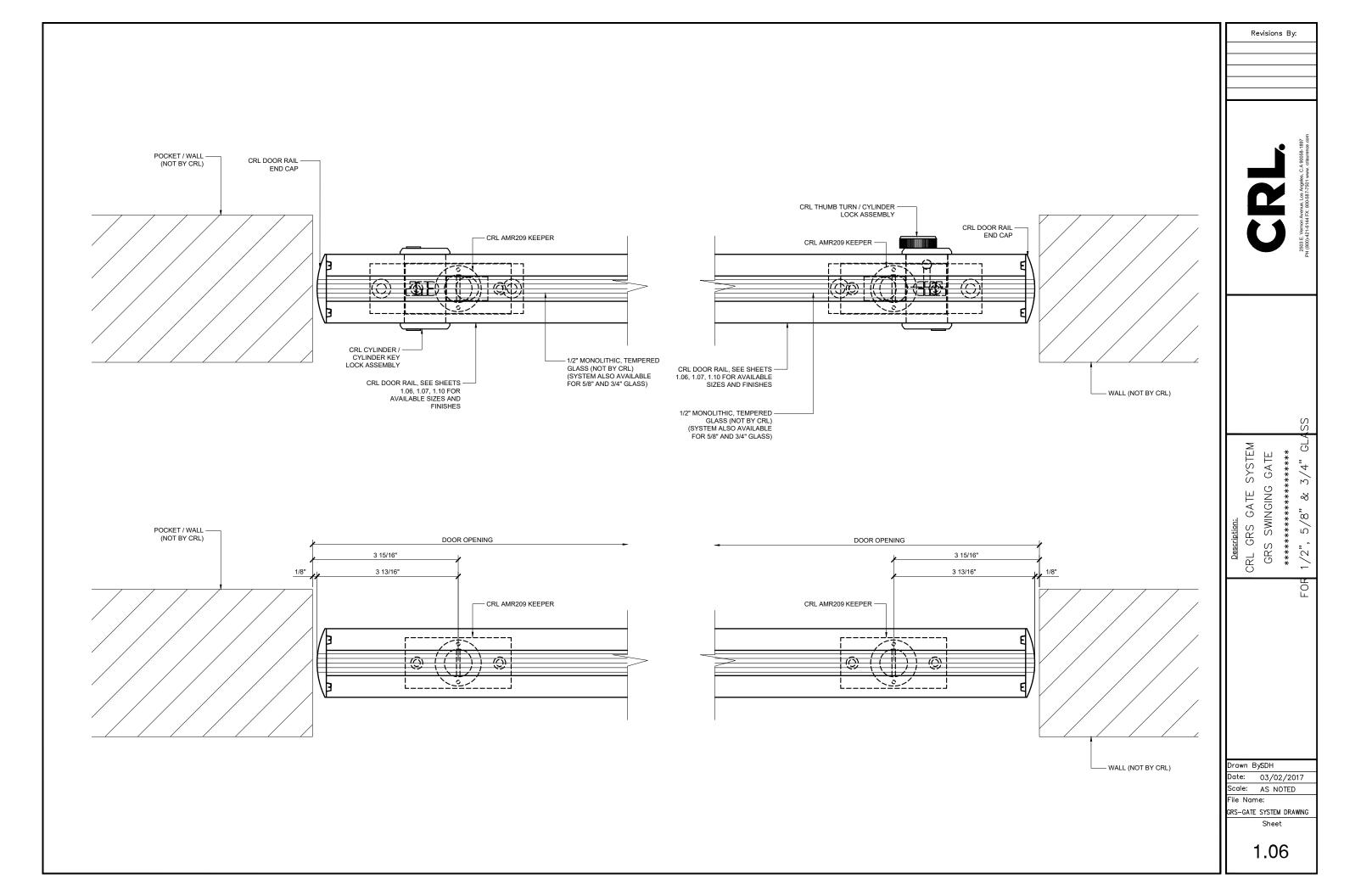
- CRL 4" SQUARE DOOR RAIL, SATIN ANODIZED FINISH SHOWN, SEE SHEETS 1.06 & 1.07 FOR AVAILABLE SIZES AND FINISHES

- CRL 1/8" THK. S.S. BAR

- CRL 1/4-28 SHC SL ADJUSTER SCREW W/ HIGH COLLAR LOCK WASHER

- CRL FLOOR MOUNT PIVOT

	Re	visior	ıs By	c
				2503 E. Vernon Avenue, Los Argeles, C.A 90058-1897 PH (800)-421-6144 FX: 880-587-7501 www. criaurence.com
Description:	CRL GRS GATE SYSTEM	GRS SWINGING GATE	*************	FOR 1/2", 5/8" & 3/4" GLASS
Drawn BySDH Date: 03/02/2017 Scale: AS NOTED File Name: GRS-GATE SYSTEM DRAWING Sheet 1.05				

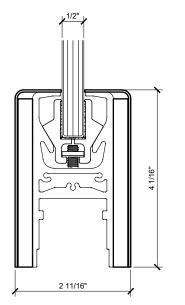


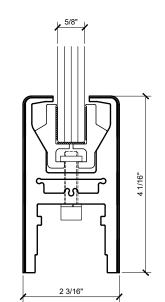
CRL'S GRS GLASS SWING GATE SYSTEM DOOR RAILS FOR MONOLITHIC TEMPERED GLASS APPLICATIONS

DOOR RAIL FOR 1/2" GLASS

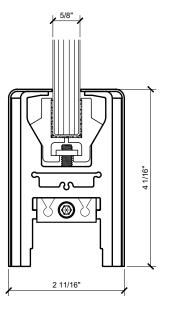
DOOR RAIL FOR 5/8" GLASS

DOOR RAIL FOR 3/4" GLASS





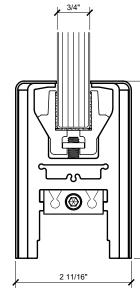
DR4S12C 4" CUSTOM WIDE DOOR RAIL FOR 1/2" GLASS DR4S12 4" STANDARD DOOR RAIL FOR 1/2" GLASS



DR4S58C 4" CUSTOM WIDE DOOR RAIL FOR 5/8" GLASS DR4S58 4" STANDARD DOOR RAIL FOR 5/8" GLASS

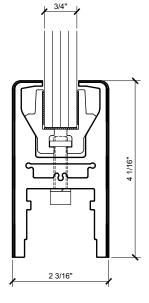
2 3/16"

5/8"



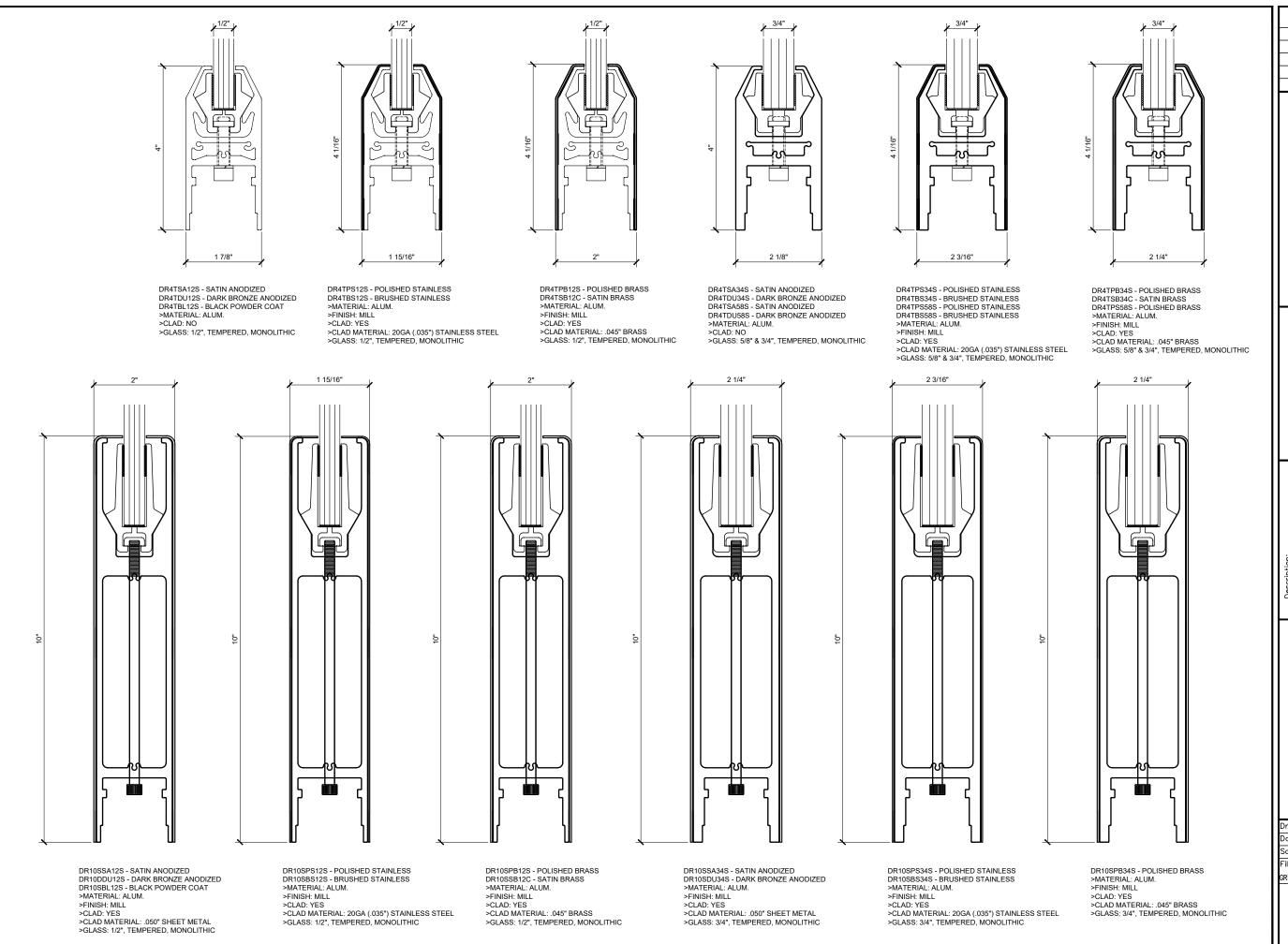
DR4S34C 4" CUSTOM WIDE DOOR RAIL FOR 3/4" GLASS



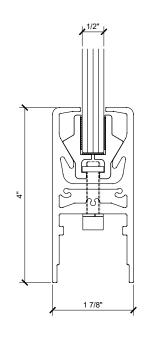


DR4S34 4" STANDARD DOOR RAIL FOR 3/4" GLASS

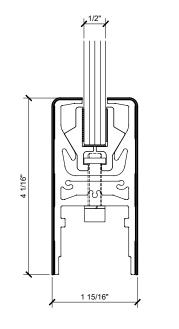
Revisions By:				
				2503 E. Vernon Avenue, Los Angeles, C.A 90058-1897 PH (800)-421-6144 FX: 880-687-7501 www. ctaurence.com
tion:	S GATE SYSTEM	SWINGING GATE	**********	5/8" & 3/4" GL <mark>A</mark> SS
Descriptic	CRL GRS	GRS SV	*****	1/2",
				FOR
Drawn BySDH Date: 03/02/2017 Scale: AS NOTED File Name: GRS-GATE SYSTEM DRAWING				
^{Sheet} 1.07				



Revisions By:				
				2503 E. Vernon Avenue, Los Argeles, C.A. 90059-1997 PH (1800)-421-6144 PX: 800-587-7501 www. criaurence.com
Description:	CKL GKS GAIE SYSIEM	GRS SWINGING GATE	**********	1/2", 5/8" & 3/4" GLASS
Drawn Date: Scale: File N GRS-G/	By	03/0 AS N	1 DRA	
1.08				

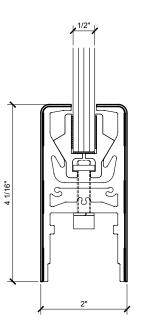


DR4SSA12S - SATIN ANODIZED DR4SDU12S - DARK BRONZE ANODIZED DR4SBL12S - BLACK POWDER COAT >MATERIAL: ALUM. >CLAD: NO >GLASS: 1/2", TEMPERED, MONOLITHIC



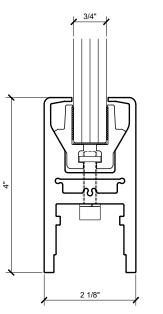
1/2"

DR4SPS12S - POLISHED STAINLESS DR4SBS12S - BRUSHED STAINLESS >MATERIAL: ALUM. >FINISH: MILL >CLAD: YES >CLAD MATERIAL: 20GA (.035") STAINLESS STEEL >GLASS: 1/2", TEMPERED, MONOLITHIC



DR4SPB12S - POLISHED BRASS DR4SSB12C - SATIN BRASS >MATERIAL: ALUM. >FINISH: MILL >CLAD: YES >CLAD MATERIAL: .045" BRASS >GLASS: 1/2", TEMPERED, MONOLITHIC

J/2"



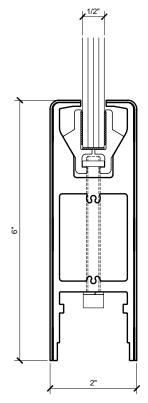
DR4SSA34S - SATIN ANODIZED DR4SDU34S - DARK BRONZE ANODIZED DRSSA58S - SATIN ANODIZED DR4SDU58S - DARK BRONZE ANODIZED >MATERIAL: ALUM. >CLAD: NO >GLASS: 5/8" & 3/4", TEMPERED, MONOLITHIC 2 3/16"

1/16

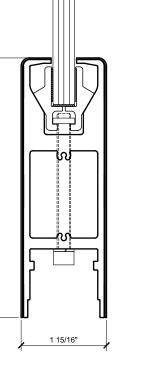
3/4"

DR4SPS34S - POLISHED STAINLESS DR4SBS34S - BRUSHED STAINLESS DR4SPS58S - POLISHED STAINLESS DR4SBS58S - BRUSHED STAINLESS >MATERIAL: ALUM. >FINISH: MILL >CLAD: YES >CLAD MATERIAL: 20GA (.035") STAINLESS STEEL >GLASS: 5/8" & 3/4", TEMPERED, MONOLITHIC

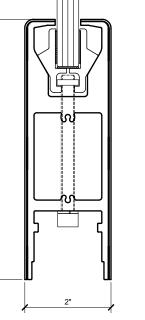
3/4"



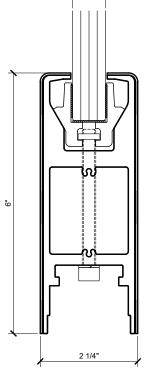
DR6SSA12S - SATIN ANODIZED DR6SSA12S - SATIN ANODIZED DR6SDU12S - DARK BRONZE ANODIZED DR6SBL12S - BLACK POWDER COAT >MATERIAL: ALUM. >FINISH: MILL >CLAD: YES >CLAD MATERIAL: .050" SHEET METAL >GLASS: 1/2", TEMPERED, MONOLITHIC



DR6SPS12S - POLISHED STAINLESS DR6SBS12S - BRUSHED STAINLESS >MATERIAL: ALUM. >FINISH: MILL >CLAD: YES >CLAD MATERIAL: 20GA (.035") STAINLESS STEEL >GLASS: 1/2", TEMPERED, MONOLITHIC

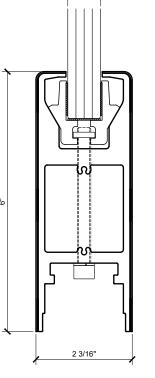


DR6SPB12S - POLISHED BRASS DR6SSB21C - SATIN BRASS >MATERIAL: ALUM. >FINISH: MILL >CLAD: YES >CLAD MATERIAL: .045" BRASS >GLASS: 1/2", TEMPERED, MONOLITHIC

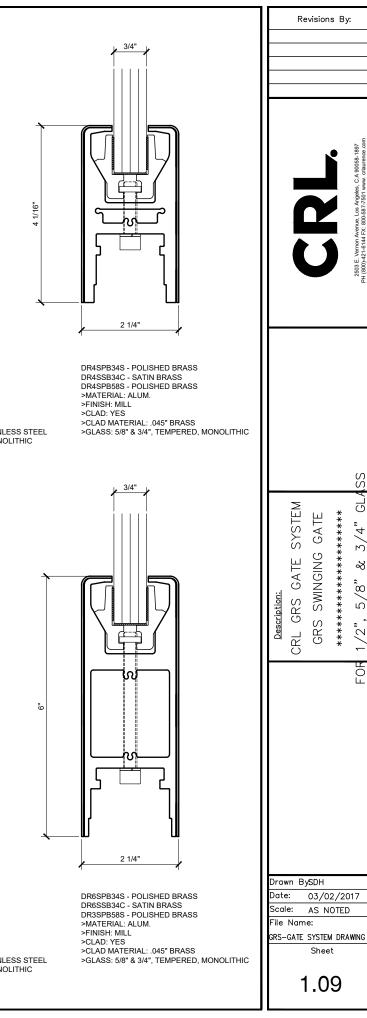


3/4"

DR6SSA34S - SATIN ANODIZED DR6SSA34S - SATIN ANODIZED DR6SDU34S - DARK BRONZE ANODIZED DR6SBL34S - BLACK POWDER COAT DR6SSA58S - SATIN ANODIZED DR6SDU58S - DARK BRONZE ANODIZED DR6SBL58S - BLACK POWDER COAT >MATERIAL: ALUM. >FINISH: MILL >CLAD: YES >CLAD. TES
>CLAD MATERIAL: .050" SHEET METAL
>GLASS: 5/8" & 3/4", TEMPERED, MONOLITHIC



DR6SPS34S - POLISHED STAINLESS DR6SBS34S - BRUSHED STAINLESS DR6SPS58S - POLISHED STAINLESS DR65B558S - BRUSHED STAINLESS >MATERIAL: ALUM. >FINISH: MILL >CLAD: YES >CLAD MATERIAL: 20GA (.035") STAINLESS STEEL >GLASS: 5/8" & 3/4", TEMPERED, MONOLITHIC



SS

Ы

3/4"

ઝ

5/8"

1/2",

FOR