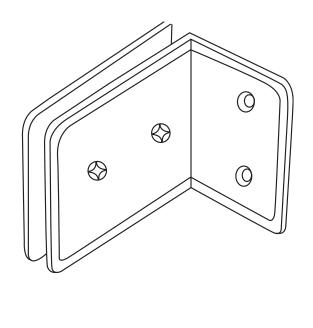


## **Specifications:**

Material: Solid brass

Glass Thickness Range: 5/16" (8mm) to 3/8" (10mm)
Hole Size Required: 3/4" (19mm) and notch
Includes: Mounting screws and gaskets



**REAR VIEW** 

**Template Shown on Next Page** 

Grande Wall Bracket CAT. NO. GR90S

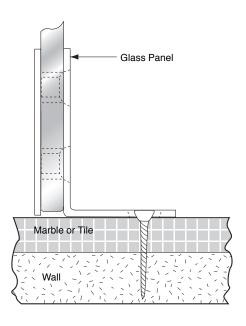
**GLASS CLAMPS** 

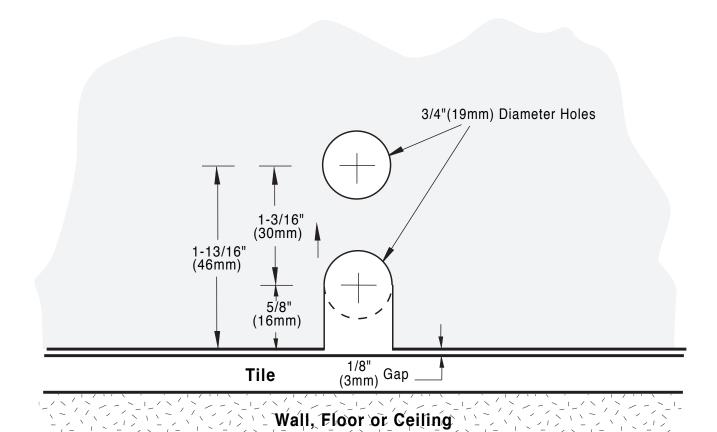
\*NOTE: Do not exceed either maximum weight or width when choosing proper quantity of hinges.



**IMPORTANT:** Project measurements from the edge of the glass.

## TYPICAL INSTALLATION





ALWAYS USE DIMENSIONS
TO ENSURE ACCURACY

**GLASS CLAMPS** 

Grande Wall Bracket CAT. NO. GR90S