

Specifications:

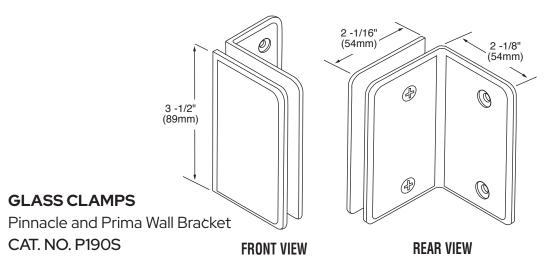
Material: Solid brass

Glass Thickness Range: 3/8"(10mm) to 1/2"(12mm)

Hole Size Required: 3/4" (19mm)

Includes: Mounting screws and gaskets

Template Shown on Next Page



Specifications:

Material: Solid brass

Glass Thickness Range: 3/8"(10mm) to 1/2"(12mm)

Hole Size Required: 3/4" (19mm)

Includes: Mounting screws and gaskets

Template Shown on Next Page


*NOTE: Do not exceed either maximum weight or width when choosing proper quantity of hinges.

For Technical Assistance in the United States and Canada 1.800.421.6144. Press 2, then option 1

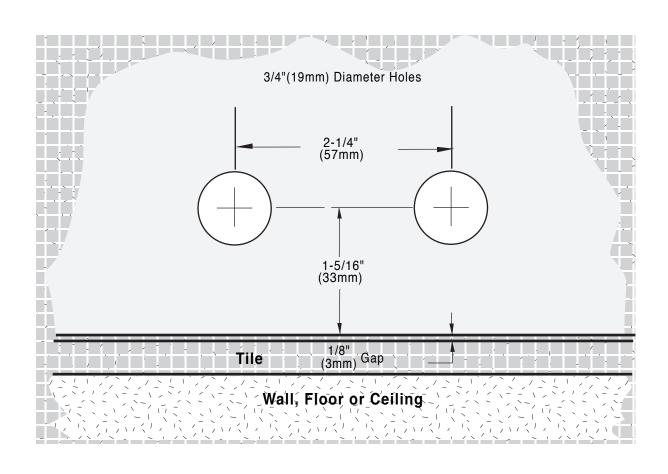


IMPORTANT: Project measurements from the edge of the glass.

TYPICAL INSTALLATION







GLASS CLAMPS

Geneva Wall Mount Bracket | Pinnacle and Prima Wall Bracket CAT. NO. GE90S | CAT. NO. P190S