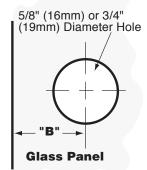


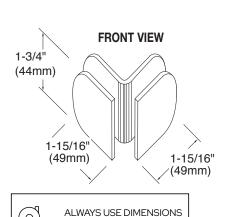
TEMPLATE OPTION FOR SQUARE CUT GLASS

Butting Panel

Overlapping Panel





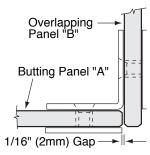


TO ENSURE ACCURACY

Roman 90° Clamp (Glass-to-Glass Application)

GLASS CLAMPS

CAT. NO. ROM91





"C"* Glass Thickness Measurement 1/4" (6mm) 1-7/16" (37mm) 1-1/2" (38mm) 5/16" (8mm) 3/8" (10mm) 1-9/16" (40mm) 1-11/16" (42mm) 1/2" (12mm)

IMPORTANT: Project measurements from the edge of the glass.

Specifications:

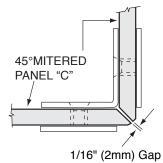
Material: Solid brass

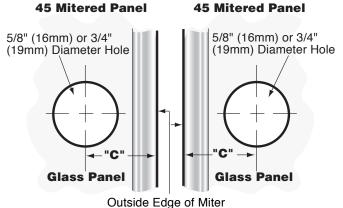
Glass Thickness Range: 5/16" (8mm) to 1/2" (12mm) Hole Size Required: 5/8" (16mm) or 3/4" (19mm) Includes: Mounting screws and gaskets

Additional set of gaskets is required for 5/16" (8mm) Note:

Glass Thickness	"A" Measurement	"B" Measurement
1/4" (6mm)	1-3/16" (30mm)	1-1/2" (38mm)
5/16" (8mm)	1-3/16" (30mm)	1-9/16" (40mm)
3/8" (10mm)	1-3/16" (30mm)	1-5/8" (42mm)
1/2" (12mm)	1-3/16" (30mm)	1-3/4" (44mm)

TEMPLATE OPTION FOR 45° MITERED GLASS





For Technical Assistance in the United States and Canada 1.800.421.6144. Press 2, then option 1

^{*}From outside edge of miter

^{*}NOTE: Do not exceed either maximum weight or width when choosing proper quantity of hinges.