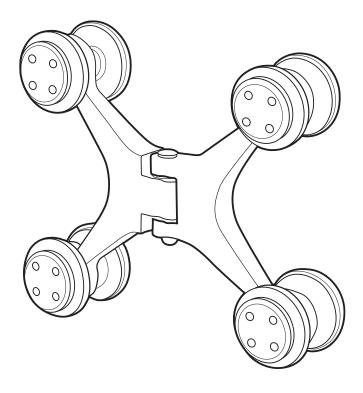


* SEE TEMPLATE ON BACK *

Refer to Dimensions Shown to Ensure Accuracy



SYDNEY

180° Glass-to-Glass Hinge

CAT. NO. SYD180

*NOTE: Do not exceed either maximum weight or width when choosing proper quantity of hinges.

For Technical Assistance in the United States and Canada 1.800.421.6144. Press 2. then option 1

Specifications:

Glass Sizes: 5/16" (8mm) to 3/8" (10mm) thick tempered safety glass

Construction: 316 Stainless Steel
Closing Type: Precise closing to 0°

Hole Required: Two 5/8" (16mm) diameter holes required per

panel per hinge

Includes: Gaskets, screws and template

Maximum Door Capacities for Two Hinges or Three Hinges

Maximum Door Weight: 80lbs.(36 kg) 120 lbs.(55 kg)
Maximum Door Width: 28"(711mm) 34"(864mm)

Use of Gaskets:

For 5/16" (8mm) Glass: Use one gasket on each side For 3/8" (10mm) Glass: Use one gasket on each side

Recommendations:

For public safety, we recommend the use of only tempered safety glass. Do not use power tools when installing these hinges. A spanner wrench is required to tighten these hinges. We recommend Catalog Number SW19 (not included).

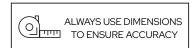
Maintenance Guidelines:

Never use an abrasive cleaner on the hardware. Many of the components are
coated with a clear lacquer that will be irreparably damaged if subjected to
harsh, abrasive chemicals. Advise your customer that drying the hardware with
a clean, soft towel on a daily basis is the best way to maintain the hardware. If
mineral deposits build-up, mix a couple of drops of a mild liquid soap (such as
lvory or a similar product) into a cup of warm water. Using a soft, non-abrasive
cloth, clean the hardware. Rinse thoroughly with clean, warm water and dry.



IMPORTANT: Project measurements from the edge of the glass.

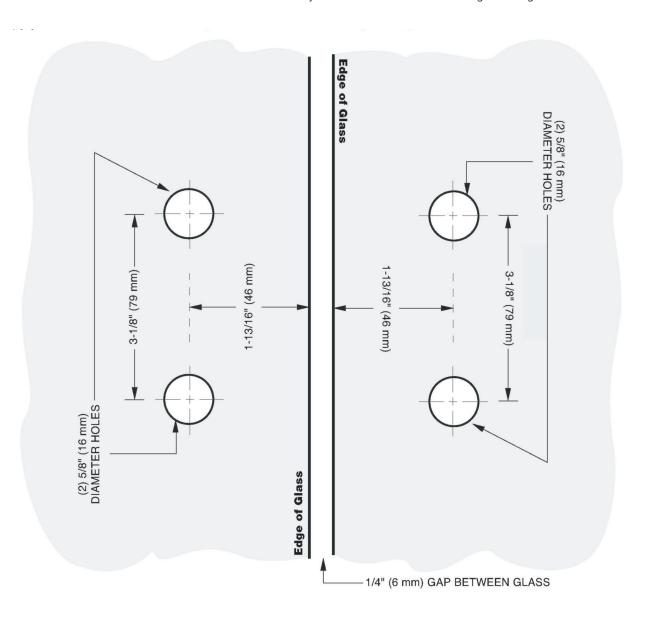
IMPORTANT: Changing the angle alters the location of the holes to be drilled in the glass! Before fabricating the glass to any other angle than what's shown, consult with C.R. Laurence's Technical Sales Department.



SYDNEY

180° Glass-to-Glass Hinge

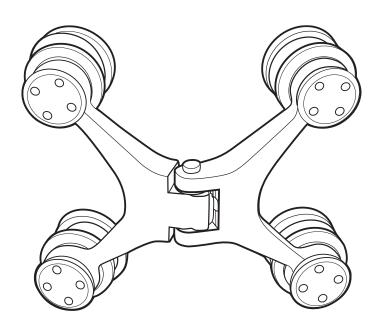
CAT. NO. SYD180





* SEE TEMPLATE ON BACK *

Refer to Dimensions Shown to Ensure Accuracy



SYDNEY

Glass-to-Glass Hinge (135° Application)

CAT. NO. SYD180

*NOTE: Do not exceed either maximum weight or width when choosing proper quantity of hinges.

For Technical Assistance in the United States and Canada 1.800.421.6144. Press 2. then option 1

Specifications:

Glass Sizes: 5/16" (8mm) to 3/8" (10mm) thick tempered safety glass

Construction: 316 Stainless Steel

Closing Type: Outswing only - non self-centering

Hole Required: Two 5/8" (16mm) diameter holes required per

panel per hinge

Includes: Gaskets, screws and template

Maximum Door Capacities for Two Hinges or Three Hinges

Maximum Door Weight: 80lbs.(36 kg) 120 lbs.(55 kg)
Maximum Door Width: 28"(711mm) 34"(864mm)

Use of Gaskets:

For 5/16" (8mm) Glass: Use one gasket on each side For 3/8" (10mm) Glass: Use one gasket on each side

Recommendations:

For public safety, we recommend the use of only tempered safety glass. Do not use power tools when installing these hinges. A spanner wrench is required to tighten these hinges. We recommend Catalog Number SW19 (not included).

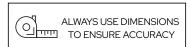
Maintenance Guidelines:

Never use an abrasive cleaner on the hardware. Many of the components are
coated with a clear lacquer that will be irreparably damaged if subjected to
harsh, abrasive chemicals. Advise your customer that drying the hardware with
a clean, soft towel on a daily basis is the best way to maintain the hardware. If
mineral deposits build-up, mix a couple of drops of a mild liquid soap (such as
lvory or a similar product) into a cup of warm water. Using a soft, non-abrasive
cloth, clean the hardware. Rinse thoroughly with clean, warm water and dry.



IMPORTANT: Project measurements from the edge of the glass.

IMPORTANT: Changing the angle alters the location of the holes to be drilled in the glass! Before fabricating the glass to any other angle than what's shown, consult with C.R. Laurence's Technical Sales Department.



SYDNEY

Glass-to-Glass Hinge (135° Application) CAT. NO. SYD180

